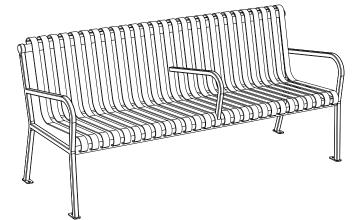
Vertical Slat Style 6' Bench

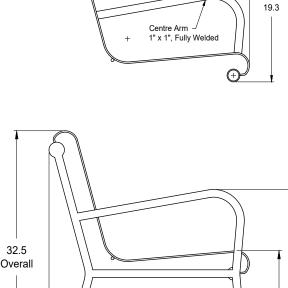
with Back and Centre Arm

- Specifications -

Rev.: 08Dec23

Model: 222-6A

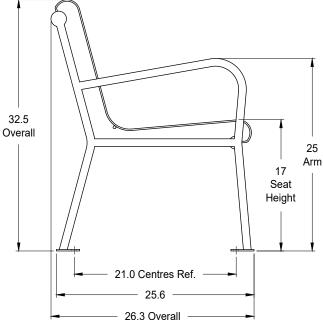




Seat Section Profile Detail

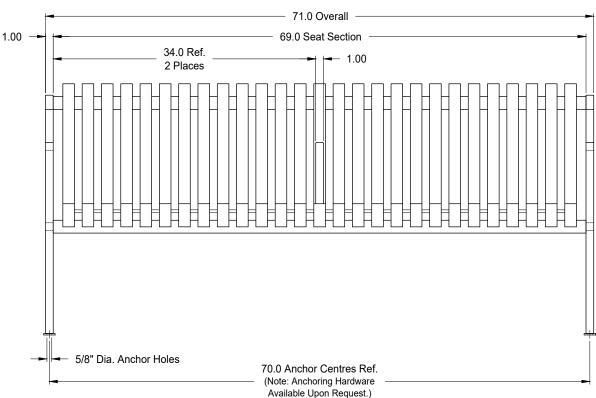
25.8

3/16" x 1.5" Steel Bar Slats



Materials:

3/16" x 1.5" Steel Bar Slats 3/8" Dia. Steel Rod 1.66" O.D. x .125" Wall Horizontal Tubes 1" x 1" x .125" Wall Square Steel Tube Leg Frames & Centre Arm 3/16" Thick Steel Foot Plates Anchoring Hardware Available Upon Request.



Finish:

Polyester Powder Paint over Zinc Rich Primer.

Notes:

Dimensions shown are in inches. Matching 32 Gal. Litter Receptacle also available, Model: 223-32

Knill Fabrication Ltd. maintains a policy of continuous product improvement. As a result, some details may change without notice.

