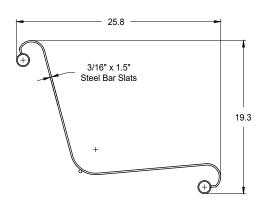
Seat Section Profile Detail

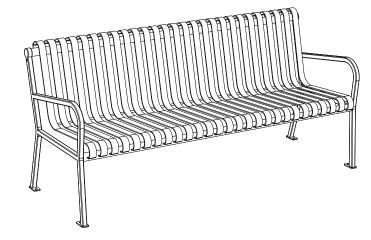


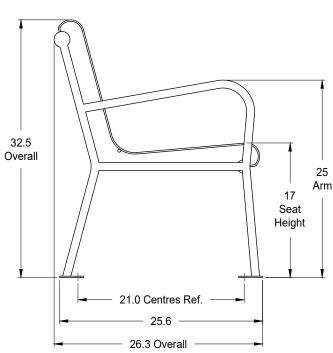
Vertical Slat Style 6' Bench with Back

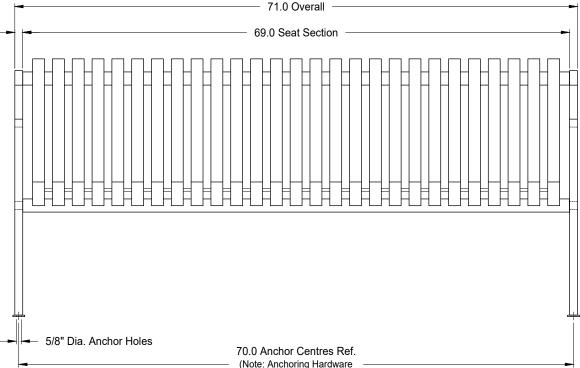
- Specifications -

Rev.: 08Dec23

Model: **222-6**







Available Upon Request.)

Materials:

3/16" x 1.5" Steel Bar Slats
3/8" Dia. Steel Rod
1.66" O.D. x .125" Wall Horizontal Tubes
1" x 1" x .125" Wall Square Steel Tube Leg Frames
3/16" Thick Steel Foot Plates

Complete Bench Weight: 131 lb / 59 kg

Finish:

Polyester Powder Paint over Zinc Rich Primer.

Notes:

1.00

Dimensions shown are in inches.

Matching 32 Gal. Litter Receptacle also available, Model: 223-32

Knill Fabrication Ltd. maintains a policy of continuous product improvement. As a result, some details may change without notice.

